Bhusawal Arts, Science and P O Nahata Commerce College, Bhusawal

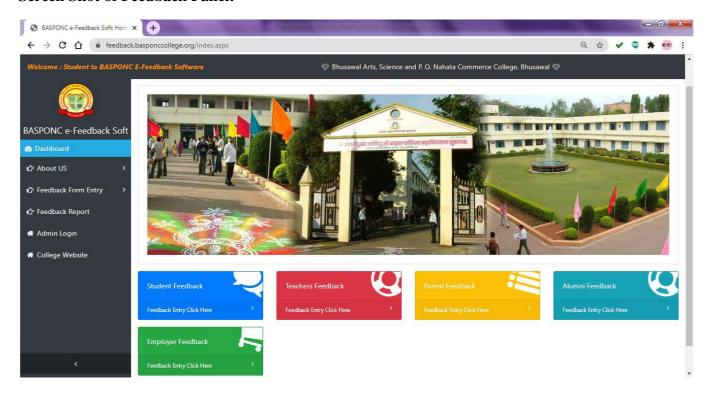
Student Feedback Analysis Report 2020-21

Feedback Type: Online

Website address: https://www.basponccollege.org/

Direct Link URL: https://feedback.basponccollege.org/

Screen Shot of Feedback Panel:



Summary of Statistics of Feedback Received:

Sr. No	Feedback Category	Total numbers of Stakeholder recorded feedback	Average Opinions of Answer in Percentage
1	Student Feedback	3090	90.51 %

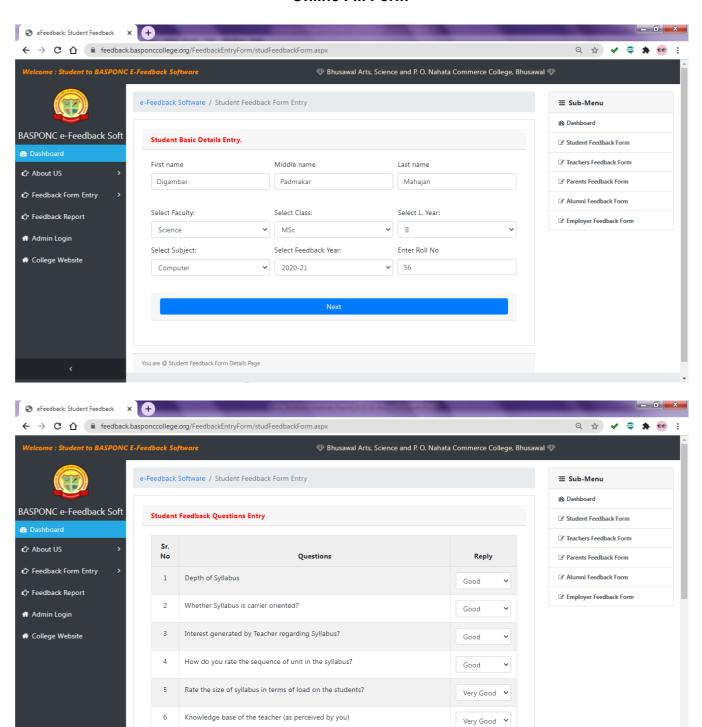
Category: Student Feedback

Total number of Students' recorded feedback: 3090

Total number of questions attempted: 13

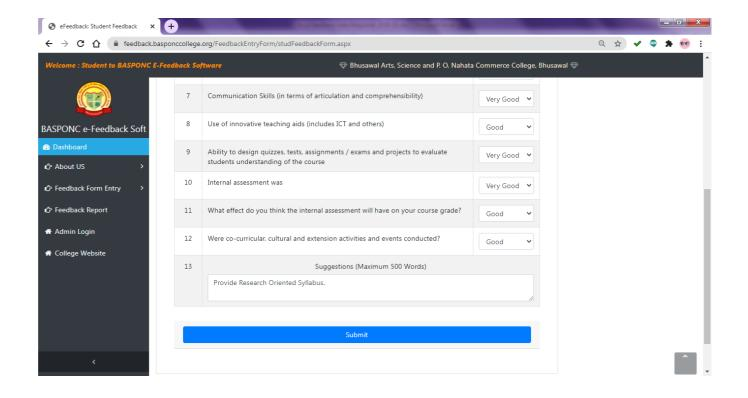
Student Feedback Form 2020-21

Online Fill Form



Communication Skills (in terms of articulation and comprehensibility)

Very Good 🕶

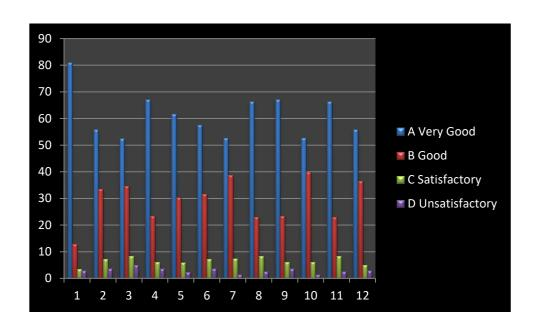


Tabular Analysis of Students' Feedback Response (All Departments):

		Opinions of Answer in Percentage				Scale of Opinion Very Good And Good
Sr. No	Nature of Question	A Very Good	B Good	C Satisfac tory	D Unsat isfact ory	% of Opinion
1	Depth of Syllabus	80.85	12.85	3.5	2.82	93.7
2	Whether Syllabus is carrier oriented?	55.77	33.4	7.16	3.69	89.17
3	Interest generated by Teacher regarding Syllabus?	52.37	34.57	8.23	4.86	86.94
4	How do you rate the sequence of unit in the syllabus?	67.09	23.27	6.06	3.6	90.36
5	Rate the size of syllabus in terms of load on the students?	61.56	30.36	5.86	2.24	91.92
6	Knowledge base of the teacher (as perceived by you)	57.55	31.62	7.16	3.69	89.17
7	Communication Skills (in terms of articulation and comprehensibility)	52.69	38.71	7.29	1.33	91.4

8	Use of innovative teaching aids (includesICT and others)	66.22	22.95	8.32	2.53	89.17		
9	Ability to design quizzes, tests, assignments / exams and projectstoevaluate students understanding of the course	67.09	23.27	6.06	3.6	90.36		
10	Internal assessment was	52.69	39.84	6.15	1.33	92.53		
11	What effect do you think the internal assessment will have on your course grade?	66.22	22.95	8.32	2.53	89.17		
12	Were co-curricular, cultural and extension activities and events conducted?	55.77	36.41	4.99	2.85	92.18		
13	Suggestions	Recorded						
Average Rating 90.51								

Graphical Analysis of Students' Feedback Response (All Departments):



Average Rating of Students' Feedback Response in percentage (All Departments): 90.51 %

